

SUBDIVISION: Dana Ranch - New Colors

LOCATION: Mesa, AZ, 85204

Scheme 1

DEW316 Powdered
Trim Color Options
RL#081

DE6122 Dry Creek
Main Body Color Options
RL#501

DEW316 Powdered
Trim Color Options
RL#694

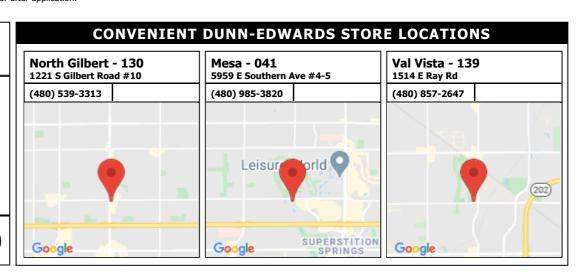
NOTES TO HOMEOWNERS: Approved 4/17/12

COLOR DISCLAIMER: These color chips are produced as accurately as possible; however, actual paint colors may vary from these samples and from batch to batch. Paint colors are affected by many factors, including lighting, age, type of finish, type of surface, and adjacent colors. Some colors may require more than one coat for complete coverage. If final color appearance and color matches are critical, paint should be sampled on the actual surface before full application. Application of the paint constitutes acceptance of the color. Dunn-Edwards assumes no responsibility for color after application.

Courtesy Discount*

Provide this account number and save up to 37% off LIST PRICE on Dunn-Edwards manufactured paint products.

188544-000



COLOR USE ADVISORY: The color schemes presented are based on original color specifications approved by your community. Your community's color standards may have changed. Before undertaking your painting project, it is recommended that you seek approval of your color selections from the appropriate governing body for your community.

(888) DE PAINT® dunnedwards.com





SUBDIVISION: Dana Ranch - New Colors

LOCATION: Mesa, AZ, 85204

Scheme 2

DE6198 Cream Wave
Trim Color Options
RL#512

DE6144 Graham Cracker
Main Body Color Options
RL#560

DE6132 Big Stone Beach
Trim Color Options
RL#558


NOTES TO HOMEOWNERS: Approved 4/17/12

COLOR DISCLAIMER: These color chips are produced as accurately as possible; however, actual paint colors may vary from these samples and from batch to batch. Paint colors are affected by many factors, including lighting, age, type of finish, type of surface, and adjacent colors. Some colors may require more than one coat for complete coverage. If final color appearance and color matches are critical, paint should be sampled on the actual surface before full application. Application of the paint constitutes acceptance of the color. Dunn-Edwards assumes no responsibility for color after application.

Courtesy Discount*

Provide this account number and save up to 37% off LIST PRICE on Dunn-Edwards manufactured paint products.

188544-000



COLOR USE ADVISORY: The color schemes presented are based on original color specifications approved by your community. Your community's color standards may have changed. Before undertaking your painting project, it is recommended that you seek approval of your color selections from the appropriate governing body for your community.

(888) DE PAINT® dunnedwards.com





SUBDIVISION: Dana Ranch - New Colors

LOCATION: Mesa, AZ, 85204

Scheme 3

DEC740 Sandcastle
Trim Color Options
RL#599

DE6214 Pigeon Gray
Main Body Color Options
RL#570

DEC750 Bison Beige
Trim Color Options
RL#649

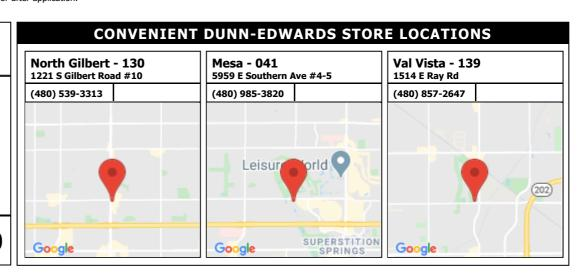
NOTES TO HOMEOWNERS: Approved 4/17/12

COLOR DISCLAIMER: These color chips are produced as accurately as possible; however, actual paint colors may vary from these samples and from batch to batch. Paint colors are affected by many factors, including lighting, age, type of finish, type of surface, and adjacent colors. Some colors may require more than one coat for complete coverage. If final color appearance and color matches are critical, paint should be sampled on the actual surface before full application. Application of the paint constitutes acceptance of the color. Dunn-Edwards assumes no responsibility for color after application.

Courtesy Discount*

Provide this account number and save up to 37% off LIST PRICE on Dunn-Edwards manufactured paint products.

188544-000



COLOR USE ADVISORY: The color schemes presented are based on original color specifications approved by your community. Your community's color standards may have changed. Before undertaking your painting project, it is recommended that you seek approval of your color selections from the appropriate governing body for your community.

(888) DE PAINT® dunnedwards.com





SUBDIVISION: Dana Ranch - New Colors

LOCATION: Mesa, AZ, 85204

Scheme 4

DEC749 Linen White
Trim Color Options
RL#644

DEC766 Steveareno Beige
Main Body Color Options
RL#630

DEC749 Linen White
Trim Color Options
RL#644

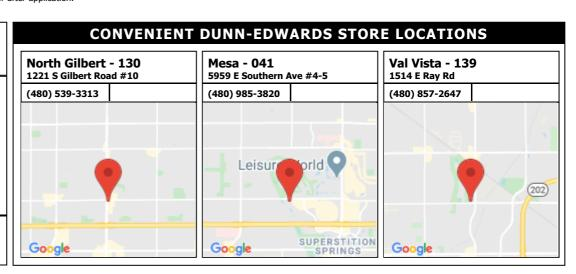
NOTES TO HOMEOWNERS: Approved 4/17/12

COLOR DISCLAIMER: These color chips are produced as accurately as possible; however, actual paint colors may vary from these samples and from batch to batch. Paint colors are affected by many factors, including lighting, age, type of finish, type of surface, and adjacent colors. Some colors may require more than one coat for complete coverage. If final color appearance and color matches are critical, paint should be sampled on the actual surface before full application. Application of the paint constitutes acceptance of the color. Dunn-Edwards assumes no responsibility for color after application.

Courtesy Discount*

Provide this account number and save up to 37% off LIST PRICE on Dunn-Edwards manufactured paint products.

188544-000



COLOR USE ADVISORY: The color schemes presented are based on original color specifications approved by your community. Your community's color standards may have changed. Before undertaking your painting project, it is recommended that you seek approval of your color selections from the appropriate governing body for your community.

(888) DE PAINT® dunnedwards.com





SUBDIVISION: Dana Ranch - New Colors

LOCATION: Mesa, AZ, 85204

Scheme 5

DEC772 Navajo White
Trim Color Options
RL#660

DEC726 Adobe
Main Body Color Options
RL#628

DEC726 Navajo White
Trim Color Options
RL#660

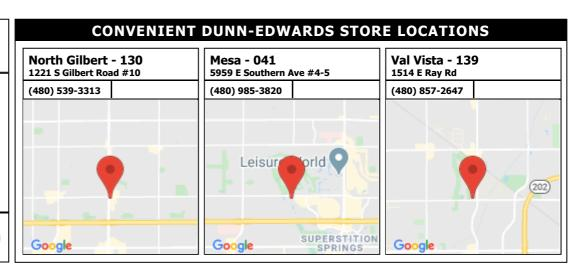
NOTES TO HOMEOWNERS: Approved 4/17/12

COLOR DISCLAIMER: These color chips are produced as accurately as possible; however, actual paint colors may vary from these samples and from batch to batch. Paint colors are affected by many factors, including lighting, age, type of finish, type of surface, and adjacent colors. Some colors may require more than one coat for complete coverage. If final color appearance and color matches are critical, paint should be sampled on the actual surface before full application. Application of the paint constitutes acceptance of the color. Dunn-Edwards assumes no responsibility for color after application.

Courtesy Discount*

Provide this account number and save up to 37% off LIST PRICE on Dunn-Edwards manufactured paint products.

188544-000



COLOR USE ADVISORY: The color schemes presented are based on original color specifications approved by your community. Your community's color standards may have changed. Before undertaking your painting project, it is recommended that you seek approval of your color selections from the appropriate governing body for your community.

(888) DE PAINT® dunnedwards.com

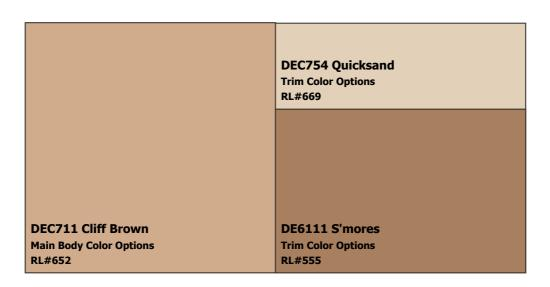




SUBDIVISION: Dana Ranch - New Colors

LOCATION: Mesa, AZ, 85204

Scheme 6




NOTES TO HOMEOWNERS: Approved 4/17/12

COLOR DISCLAIMER: These color chips are produced as accurately as possible; however, actual paint colors may vary from these samples and from batch to batch. Paint colors are affected by many factors, including lighting, age, type of finish, type of surface, and adjacent colors. Some colors may require more than one coat for complete coverage. If final color appearance and color matches are critical, paint should be sampled on the actual surface before full application. Application of the paint constitutes acceptance of the color. Dunn-Edwards assumes no responsibility for color after application.

Courtesy Discount*

Provide this account number and save up to 37% off LIST PRICE on Dunn-Edwards manufactured paint products.

188544-000



COLOR USE ADVISORY: The color schemes presented are based on original color specifications approved by your community. Your community's color standards may have changed. Before undertaking your painting project, it is recommended that you seek approval of your color selections from the appropriate governing body for your community.

(888) DE PAINT® dunnedwards.com

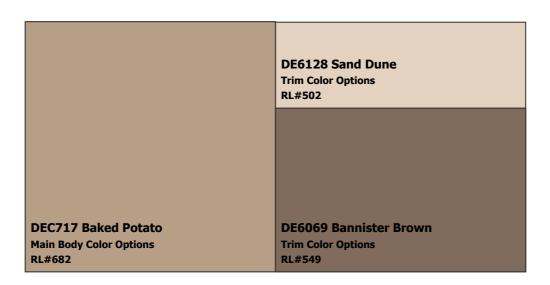




SUBDIVISION: Dana Ranch - New Colors

LOCATION: Mesa, AZ, 85204

Scheme 7



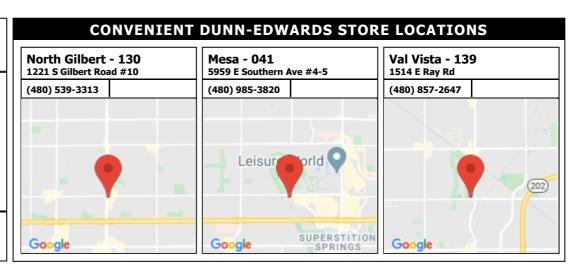
NOTES TO HOMEOWNERS: Approved 4/17/12

COLOR DISCLAIMER: These color chips are produced as accurately as possible; however, actual paint colors may vary from these samples and from batch to batch. Paint colors are affected by many factors, including lighting, age, type of finish, type of surface, and adjacent colors. Some colors may require more than one coat for complete coverage. If final color appearance and color matches are critical, paint should be sampled on the actual surface before full application. Application of the paint constitutes acceptance of the color. Dunn-Edwards assumes no responsibility for color after application.

Courtesy Discount*

Provide this account number and save up to 37% off LIST PRICE on Dunn-Edwards manufactured paint products.

188544-000



COLOR USE ADVISORY: The color schemes presented are based on original color specifications approved by your community. Your community's color standards may have changed. Before undertaking your painting project, it is recommended that you seek approval of your color selections from the appropriate governing body for your community.

(888) DE PAINT® dunnedwards.com





SUBDIVISION: Dana Ranch - New Colors

LOCATION: Mesa, AZ, 85204

Scheme 8

DEC741 Bone White
Trim Color Options
RL#604

DEC746 Apache Tan
Main Body Color Options
RL#629

DEC750 Bison Beige
Trim Color Options
RL#649

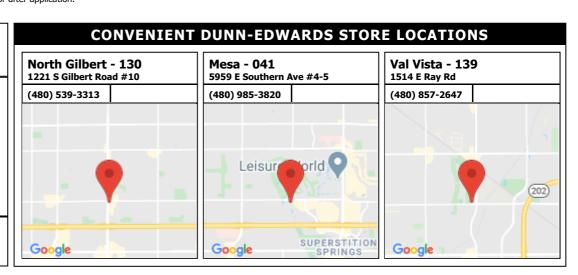
NOTES TO HOMEOWNERS: Approved 4/17/12

COLOR DISCLAIMER: These color chips are produced as accurately as possible; however, actual paint colors may vary from these samples and from batch to batch. Paint colors are affected by many factors, including lighting, age, type of finish, type of surface, and adjacent colors. Some colors may require more than one coat for complete coverage. If final color appearance and color matches are critical, paint should be sampled on the actual surface before full application. Application of the paint constitutes acceptance of the color. Dunn-Edwards assumes no responsibility for color after application.

Courtesy Discount*

Provide this account number and save up to 37% off LIST PRICE on Dunn-Edwards manufactured paint products.

188544-000



COLOR USE ADVISORY: The color schemes presented are based on original color specifications approved by your community. Your community's color standards may have changed. Before undertaking your painting project, it is recommended that you seek approval of your color selections from the appropriate governing body for your community.

(888) DE PAINT® dunnedwards.com





SUBDIVISION: Dana Ranch - New Colors

LOCATION: Mesa, AZ, 85204

Scheme 9

DEC749 Linen White
Wrought Iron Color Options
RL#644

DE6067 Crushed Stone
Main Body Color Options
RL#549

DE6061 River Rocks
Trim Color Options
RL#548

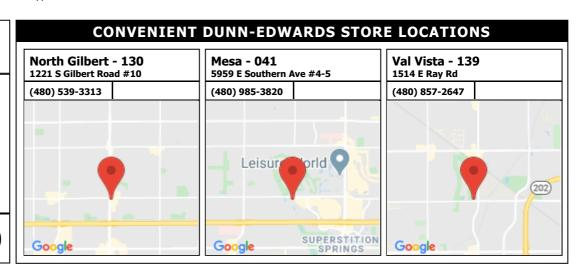
NOTES TO HOMEOWNERS: Approved 4/17/12

COLOR DISCLAIMER: These color chips are produced as accurately as possible; however, actual paint colors may vary from these samples and from batch to batch. Paint colors are affected by many factors, including lighting, age, type of finish, type of surface, and adjacent colors. Some colors may require more than one coat for complete coverage. If final color appearance and color matches are critical, paint should be sampled on the actual surface before full application. Application of the paint constitutes acceptance of the color. Dunn-Edwards assumes no responsibility for color after application.

Courtesy Discount*

Provide this account number and save up to 37% off LIST PRICE on Dunn-Edwards manufactured paint products.

188544-000



COLOR USE ADVISORY: The color schemes presented are based on original color specifications approved by your community. Your community's color standards may have changed. Before undertaking your painting project, it is recommended that you seek approval of your color selections from the appropriate governing body for your community.

(888) DE PAINT® dunnedwards.com





SUBDIVISION: Dana Ranch - New Colors

LOCATION: Mesa, AZ, 85204

Scheme 10

DEC748 Oyster
Trim Color Options
RL#639

DEC719 Coral Clay
Main Body Color Options
RL#692

DE6068 Cobblestone Path
Trim Color Options
RL#549


NOTES TO HOMEOWNERS: Approved 4/17/12

COLOR DISCLAIMER: These color chips are produced as accurately as possible; however, actual paint colors may vary from these samples and from batch to batch. Paint colors are affected by many factors, including lighting, age, type of finish, type of surface, and adjacent colors. Some colors may require more than one coat for complete coverage. If final color appearance and color matches are critical, paint should be sampled on the actual surface before full application. Application of the paint constitutes acceptance of the color. Dunn-Edwards assumes no responsibility for color after application.

Courtesy Discount*

Provide this account number and save up to 37% off LIST PRICE on Dunn-Edwards manufactured paint products.

188544-000



COLOR USE ADVISORY: The color schemes presented are based on original color specifications approved by your community. Your community's color standards may have changed. Before undertaking your painting project, it is recommended that you seek approval of your color selections from the appropriate governing body for your community.

(888) DE PAINT® dunnedwards.com





SUBDIVISION: Dana Ranch - New Colors

LOCATION: Mesa, AZ, 85204

Scheme 11

DEC704 Moenkopi Tan
Main Body Color Options
RL#617

DE6122 Dry Creek
Trim Color Options
RL#501

DEC718 Mesa Tan
Trim Color Options
RL#687

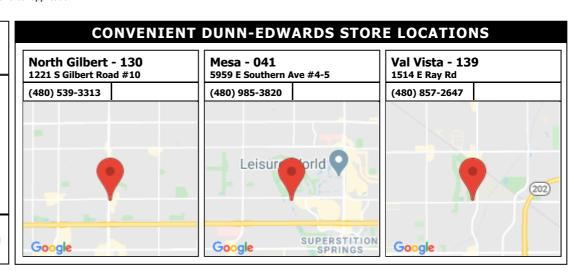
NOTES TO HOMEOWNERS: Approved 4/17/12

COLOR DISCLAIMER: These color chips are produced as accurately as possible; however, actual paint colors may vary from these samples and from batch to batch. Paint colors are affected by many factors, including lighting, age, type of finish, type of surface, and adjacent colors. Some colors may require more than one coat for complete coverage. If final color appearance and color matches are critical, paint should be sampled on the actual surface before full application. Application of the paint constitutes acceptance of the color. Dunn-Edwards assumes no responsibility for color after application.

Courtesy Discount*

Provide this account number and save up to 37% off LIST PRICE on Dunn-Edwards manufactured paint products.

188544-000



COLOR USE ADVISORY: The color schemes presented are based on original color specifications approved by your community. Your community's color standards may have changed. Before undertaking your painting project, it is recommended that you seek approval of your color selections from the appropriate governing body for your community.

(888) DE PAINT® dunnedwards.com

